KS4 to KS5 Bridging Work for Chemistry A Level



Name:

Our Lady's Catholic College

Sixth Form



This document is designed to help you with the transition from GCSE chemistry / combined science to A Level Chemistry. There is a quite a significant overlap in the topics that are studied and we will presume some prior knowledge of these topics.

During our current period of lockdown and in the absence of studying and revising for your GCSE examinations, it becomes even more important that you do this work in preparation for this next step.

The key topics from GCSE which you will need prior knowledge of are in the following list:

- Atomic Structure protons neutrons, electrons, mass number, atomic number, isotopes
- Electron arrangement how many electrons can occupy each shell
- Ionic Bonding dot and cross diagrams, ionic formulae, properties of ionic compounds
- Covalent Bonding of simple molecules dot and cross diagrams, properties of these compounds
- Metallic bonding labelled diagram, properties of metals
- Giant structures with covalent bonding uses and properties of graphite, diamond and graphene
- Reactions of acids with bases, carbonates and metals
- Relative Atomic Mass calculations
- Empirical Formula Calculations
- Balancing Symbol Equations

Please work through each page by looking at the webpages given and then working through the questions.

The answers to each section are included at the end as scanned pages.

See you in September!

Mrs Lowe

r.lowe@olcc.lancs.sch.uk

Before you get started, if you need any more support or information on these topics, please look at the following websites.

https://edu.rsc.org/resources/secondary

https://www.chemguide.co.uk/atommenu.html#top


You can download a copy of the OCR chemistry specification from:

https://www.ocr.org.uk/qualifications/as-and-a-level/chemistry-a-h032-h432-from-2015/#as-level

Transition Guides are also available on the OCR website from the link below. These are more advanced so don't worry too much if you struggle with some sections.

https://www.ocr.org.uk/qualifications/as-and-a-level/chemistry-a-h032-h432-from-2015/planningand-teaching/

There are some publications which will help give you more practise. For example



Head Start to A-level Chemistry

Product code: CBR71 ISBN: 9781782942801



Write a review

Atomic Structure

Look at

https://www.bbc.co.uk/bitesize/guides/z3sg2nb/revision/3

https://edu.rsc.org/resources/build-an-atom-simulation/1433.article

to revise this topic - pages 3 -5 are most relevant.

Questions

1. Complete the following table:

Particle	Relative Charge	Relative Mass	Location
Proton	1+		
Neutron		1	C
Electron			Outside nucleus

2.

Name	Symbol	Atomic			Number of		
		number	number	protons	neutrons	electrons	
hydrogen		1	1				
lead			204	82			
aluminium	AI			13	14		
		79	197				
		4			5		

3. Complete the table and the sentences below about isotopes of hydrogen.

Name	Atomic	Mass	Number of		
	number	number	protons	neutrons	electrons
hydrogen	1	1			
hydrogen	1	2			
hydrogen	1	3			

What are isotopes?

Electron Arrangement and the Periodic Table

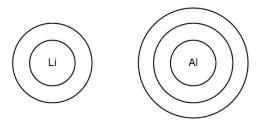
Look at

https://www.bbc.co.uk/bitesize/guides/zxmmsrd/revision/3

Pages 3 – 4 only

Questions

1. Complete the diagrams below. Show each electron as a cross. The correct number of shells have already been drawn for you.



- 2 Write the electronic configurations for the following elements:
 - **a** helium _____
 - **b** carbon
 - c oxygen _____
 - d chlorine
 - e calcium _____
 - f In The table below shows the electronic configurations for three different elements.

Element	lithium	sodium	potassium
Electronic configuration	2.1	2.8.1	2.8.8.1

In terms of their electronic configurations, explain which group these elements belong to.

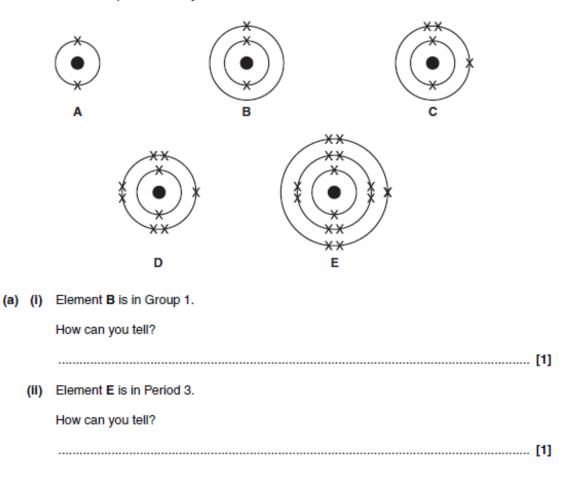
g The table below shows the electronic configurations for four different elements.

Element	lithium	beryllium	nitrogen	neon
Electronic configuration	2.1	2.2	2.5	2.8

In terms of their electronic configurations, explain which period these elements belong to.

Look at the diagrams. They show the atoms of some elements.

The letters do not represent the symbols for the elements.



Ionic Bonding

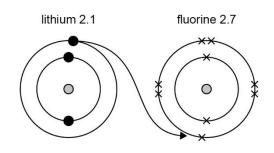
Look at

https://www.bbc.co.uk/bitesize/guides/zy98msg/revision/1

Look at all 7 pages and play the videos.

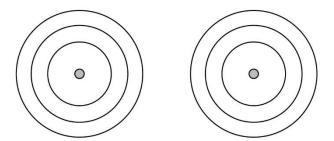
Questions

- 1 Complete these statements about **ions**.
 - **a** An atom that has lost or gained ______ is called an ion.
 - **b** A cation is a ______ charged ion. It is formed when an atom ______ electrons.
 - c An anion is a _____ charged ion. It is formed when an atom _____ electrons.
 - d When atoms form ions they become more stable as they gain a ______ outer shell of electrons, like the ______ elements.
- 2 Use the diagram below to answer the questions that follow.



- a Which atom loses an electron?
- **b** Which atom gains an electron?
- c Write the symbols for the positive and negative ions formed: ______and _____
- 3 Complete the dot and cross diagrams below to show the electron arrangements of the ions formed in question **2**. You will not need electrons in all the shells.

abel each ion with the correct charge.



4 Complete the table below.

lon symbol	Atomic number	Mass number	Protons	Neutrons	Electrons
K+	19	39			
S ²⁻	16	32			

5. Write the formula of the ionic compounds in the boxes below:

potassium chloride	iron II carbonate
magnesium bromide	copper II fluoride
aluminium iodide	sodium carbonate
potassium sulfide	aluminium nitrate
barium hydroxide	ammonium sulfate
iron III oxide	aluminium sulfate

Covalent Bonding in Simple Molecules

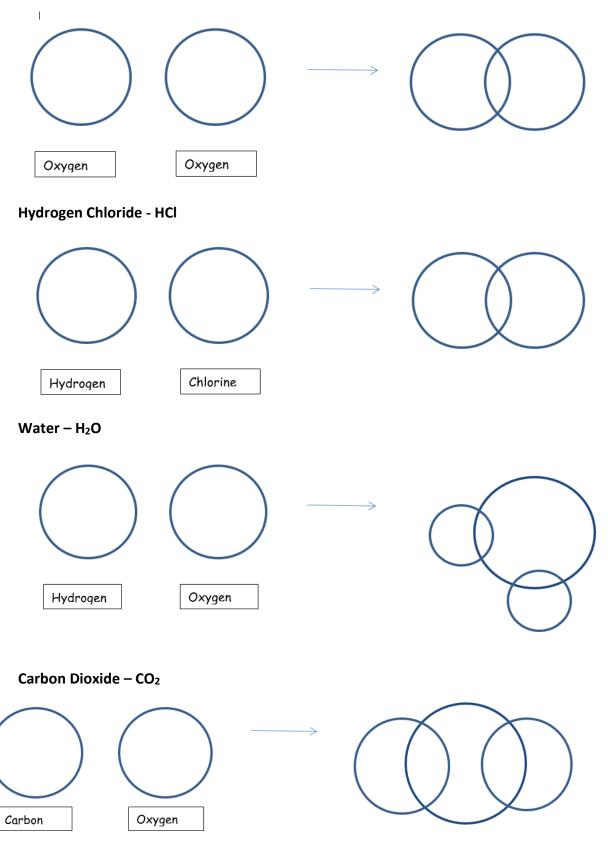
https://www.bbc.co.uk/bitesize/guides/zqrxdxs/revision/1
Look at all 4 pages and play the video
Questions
Complete the following sentences:
A covalent bond is formed when two atoms a of electrons.
They do this to gain a of electrons.
Covalent bonds form between atoms only.
A is formed when two or more atoms are covalently bonded
together.
For example: Methane
Molecular Formula = CH ₄
(complete the outer shells of electrons only)
Hydrogen Carbon Structural Formula:
The dot and cross diagram above shows a of methane which contains single covalent bonds.
We say that substances like methane have a simple molecular structure.
They have melting points because the intermolecular forces (forces
between molecules) are very
They do not conduct electricity because there are no mobile or

Double Covalent Bonds

Sometimes atoms share two pairs of electrons – this is called a DOUBLE bond.

For example: Oxygen

Molecular Formula = O₂

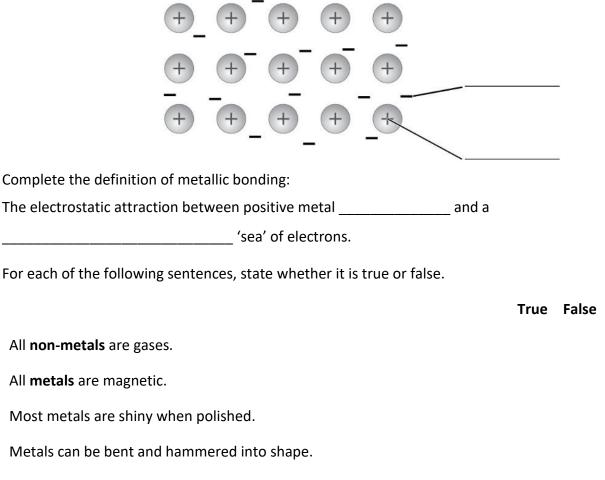


Metallic bonding

https://www.bbc.co.uk/bitesize/guides/zgmpgdm/revision/1 Look at page 1.

Questions

The diagram below shows the particles in a metal. Label the particles.



Non-metals do not conduct electricity, except for graphite.

Metals have high melting points because strong covalent bonds have to be broken to melt them.

Metals are **malleable** because the electrons can slide over each other.

Metals conduct electricity because ions are free to move through the structure.

Metals have high densities because the ions are packed closely together.

Giant structures with covalent bonding

https://www.bbc.co.uk/bitesize/guides/z9vrjty/revision/1

Look at all 3 pages

Questions

Complete the following table:

Material	Properties	Uses
	conductor of electricity as no mobile particles. A very material due to giant structure with many strong bonds.	Used in tools due to exceptional
	conductor of electricity as no mobile particles melting point as weak intermolecular forces. Slippery and	Used to cage molecules in delivery systems. Used in lubricants because it is
	conductor of electricity because electrons act as charge carriers. and soft due to weak intermolecular forces between layers	Used as a dry because it is slippery. Used to make for electrolysis because it is a conductor of electricity.
	Conducts electricity well due to free Exceptional strength Very	Future uses in electrical and nanomaterials.

Reactions of acids with bases, carbonates and metals

https://www.youtube.com/watch?v=wmhOttroIrw

https://www.youtube.com/watch?v=4pIHhXfGZIE

https://www.youtube.com/watch?v=QISsle_jSQ8

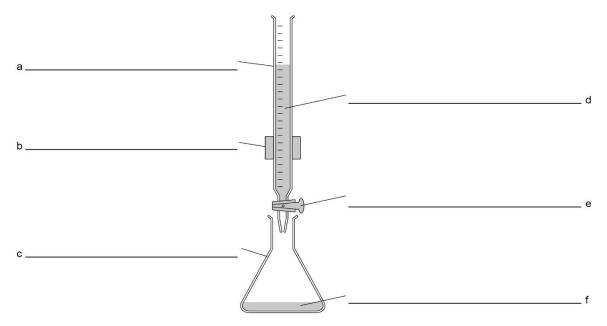
Watch these 3 videos to revise the properties and reactions of acids

Questions

Draw lines to join up the boxes and make correct sentences about solutions.

	_	
An acid solution always		does not dissociate completely into ions.
As the concentration of H+ ions increases, it		contains excess hydroger ions.
When a strong acid dissolves it		a dilute acid.
A concentrated acid contains		lowers the pH.
more solute in the solution than		
When a weak acid dissolves it		completely dissociates int
		ions.

Label the diagram below with the names of the apparatus used in titration.



Complete the equation below to show what happens during neutralisation.

NaCl	CaSO ₄	Na ₂ SO ₄	CaCl ₂	NaNO₃	Na ₃ PO ₄	Ca(NO ₃) ₂	Ca ₃ (PO ₄) ₂

For each of the following word equations, write a balanced symbol equation beneath it.

The formulae for each substance is given in the table above.

- **a** sodium hydroxide + nitric acid \rightarrow sodium nitrate + water
- **b** calcium hydroxide + sulfuric acid \rightarrow calcium sulfate + water
- $\textbf{c} \quad \text{sodium hydroxide + sulfuric acid} \rightarrow \textbf{sodium sulfate + water}$
- d calcium hydroxide + hydrochloric acid \rightarrow calcium chloride + water
- $e \quad \text{calcium hydroxide + nitric acid} \rightarrow \text{calcium nitrate + water}$
- $f \quad \text{sodium hydroxide + phosphoric acid} \rightarrow \text{sodium phosphate + water}$

https://www.bbc.co.uk/bitesize/guides/z2ty97h/revision/1

The relative formula mass of a substance is the sum of the relative atomic mass of all the atoms present in the formula of the substance.

Formula	No of atoms of each element	Mass of each element	Relative Formula Mass
CO ₂	1 x carbon 2 x oxygen	1 x 12 = 12 2 x 16 = 32	12 + 32 = 44
NH ₃	x nitrogen x hydrogen		
Li ₂ O	x lithium x oxygen		
C ₂ H ₆	x carbon x hydrogen		
NaNO ₃	x sodium x nitrogen x oxygen		
K ₂ SO ₄	x potassium x sulfur x oxygen		
Ca(NO ₃) ₂	x calcium x nitrogen x oxygen		
Al ₂ (SO ₄) ₃	x aluminium x sulfur x oxygen		
(NH ₄) ₂ CO ₃	x nitrogen x hydrogen x carbon x oxygen		

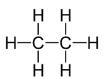
Empirical Formula Calculations

https://www.bbc.co.uk/bitesize/guides/z2ty97h/revision/2

Questions

The empirical Formula of a compound is the simplest whole number ratio of atoms of each element in the compound

e.g. ethane



molecular formula: _____

empirical formula: _____

Write the **empirical formula** of each of the following substances.

Calculate the empirical formula of each of the following substances with the following compositions.

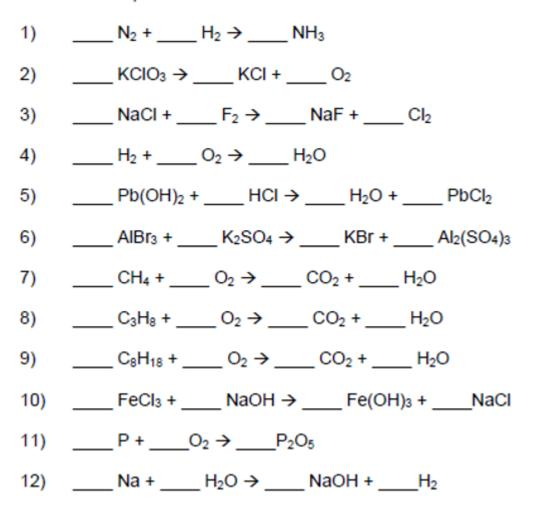
a) 3.60 g of magnesium and 10.65 g of chlorine

b) 9.1 g of lithium and 10.4 g of oxygen

A compound contains 70% iron and 30% oxygen. Calculate the empirical formula of this compound.

Balancing Symbol Equations

Balance the equations below:



Atomic Structure

ANSWERS

Look at

https://www.bbc.co.uk/bitesize/guides/z3sg2nb/revision/3

to revise this topic - pages 3 -5 are most relevant.

Questions

1. Complete the following table:

Particle	Relative Charge	Relative Mass	Location
Proton	1+	I	nucleus
Neutron	0	1	nucleus
Electron	1-	1 2000	Outside nucleus

2.

Name	Symbol	Atomic	Atomic Mass number number		Number of		
		number			neutrons	electrons	
hydrogen	H	1	1	1	0	1	
lead	Pb	82	204	82	122	82	
aluminium	AI	13	27	13	14	13	
gold	Au	79	197	79	118	79	
berylium	Be	4	9	4	5	4	

3. Complete the table and the sentences below about isotopes of hydrogen.

Name	Atomic	Mass	Number of				
	number	number	protons	neutrons	electrons		
hydrogen	1	1	1	0	1		
hydrogen	1	2		1	1		
hydrogen	1	3	1	2			

What are isotopes?

Atoms of the SAME ELEMENT which have the same no of protons but a different no of neutrons

Electron Arrangement and the Periodic Table

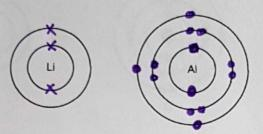
Look at

https://www.bbc.co.uk/bitesize/guides/zxmmsrd/revision/3

Pages 3 - 4 only

Questions

1. Complete the diagrams below. Show each electron as a cross. The correct number of shells have already been drawn for you.



- 2 Write the electronic configurations for the following elements:
 - a helium 2
 - b carbon 2,4
 - c oxygen _2,6
 - d chlorine 2,8,7
 - e calcium _ 2, 8, 8, 2
 - f In The table below shows the electronic configurations for three different elements.

Element	lithium	sodium	potassium	
Electronic configuration	2.1	2.8.1	2.8.8.1	

In terms of their electronic configurations, explain which group these elements belong to.

_ GROUF	> -	they al	1 have	ONF	electron
in	their	outer	shell		electron

g The table below shows the electronic configurations for four different elements.

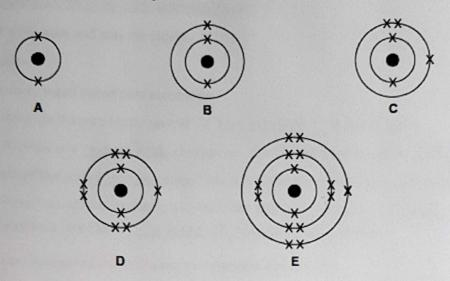
Element	lithium	beryllium	nitrogen	neon
Electronic configuration	21	0.0		
Electionic configuration	2.1	2.2	2.5	2.8

In terms of their electronic configurations, explain which period these elements belong to.

PERIOD they all have Shells IWO occupied electrons

Look at the diagrams. They show the atoms of some elements.

The letters do not represent the symbols for the elements.



(a) (I) Element B is in Group 1.

How can you tell?

It has ONE electron in its outer shelf

(II) Element E is in Period 3.

How can you tell?

Electrons occupy THREE shells [1]

Ionic Bonding

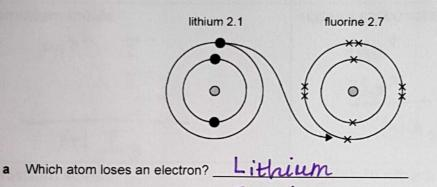
Look at

https://www.bbc.co.uk/bitesize/guides/zy98msg/revision/1

Look at all 7 pages and play the videos.

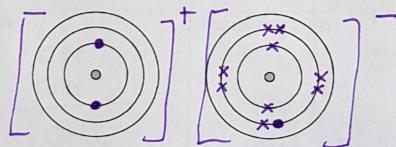
Questions

- 1 Complete these statements about ions.
 - a An atom that has lost or gained <u>electrons</u> is called an ion.
 - b A cation is a positive charged ion. It is formed when an atom loses electrons.
 - c An anion is a negative charged ion. It is formed when an atom gains electrons.
 - d When atoms form ions they become more stable as they gain a <u>Full</u> outer shell of electrons, like the <u>Group O Noble Gas</u> elements.
- 2 Use the diagram below to answer the questions that follow.



- b Which atom gains an electron? Fluonne
- c Write the symbols for the positive and negative ions formed: ____ and
- 3 Complete the dot and cross diagrams below to show the electron arrangements of the ions formed in question 2. You will not need electrons in all the shells.

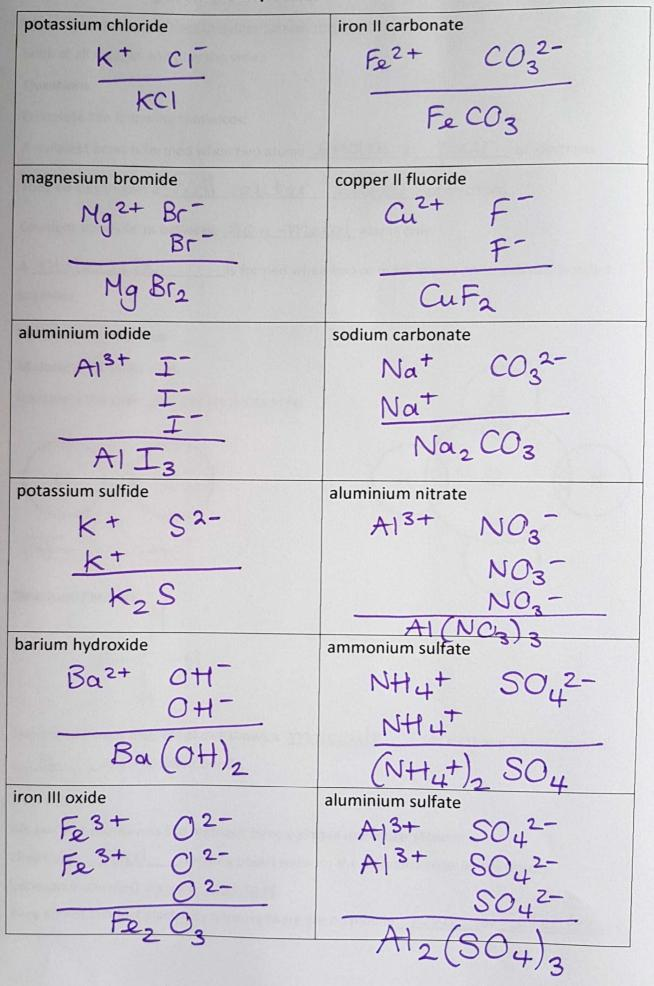
abel each ion with the correct charge.



4 Complete the table below.

lon symbol	Atomic number	Mass number	Protons	Neutrons	Electrons
K⁺	19	39	19	20	18
S ²⁻	16	32	16	16	18

5. Write the formula of the ionic compounds in the boxes below:



Covalent Bonding in Simple Molecules

https://www.bbc.co.uk/bitesize/guides/zgrxdxs/revision/1

Look at all 4 pages and play the video

Questions

Complete the following sentences:

A covalent bond is formed when two atoms <u>Share</u> a <u>pair</u> of electrons.

They do this to gain a <u>full outer shell</u> of electrons.

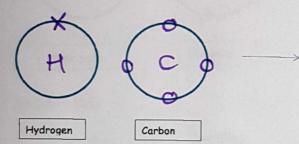
Covalent bonds form between <u>non-metal</u> atoms only.

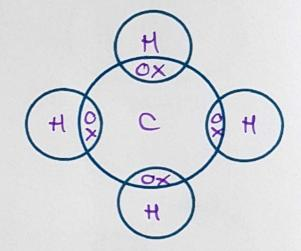
A <u>molecule</u> is formed when two or more atoms are covalently bonded together.

For example: Methane

Molecular Formula = CH₄

(complete the outer shells of electrons only)





Structural Formula:

H-C-H

The dot and cross diagram above shows a <u>molecule</u> of methane which contains ______ of methane which contains

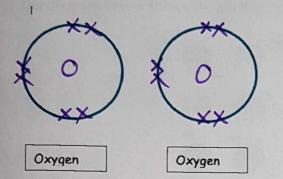
We say that substances like methane have a **simple molecular structure**. They have <u>low</u> melting points because the intermolecular forces (forces between molecules) are very <u>Weak</u> They do not conduct electricity because there are no mobile <u>jows</u> or <u>electrons</u>

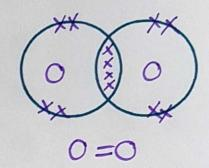
Double Covalent Bonds

Sometimes atoms share two pairs of electrons - this is called a DOUBLE bond.

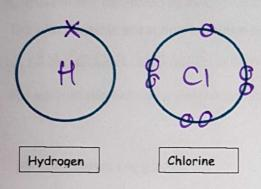
For example: Oxygen

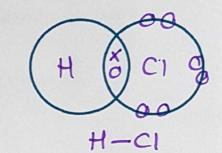
Molecular Formula = O₂



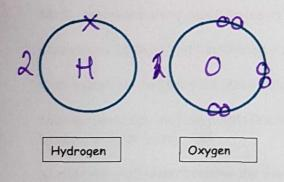


Hydrogen Chloride - HCl



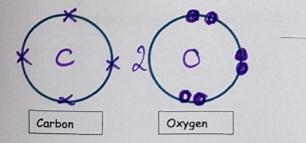


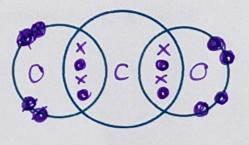
Water - H₂O



H 0 0 H H H H-0-H

Carbon Dioxide - CO2





O = C = O

Metallic bonding

https://www.bbc.co.uk/bitesize/guides/zgmpgdm/revision/1 Look at page 1.

Questions

The diagram below shows the particles in a metal. Label the particles.

+ delocalised positive metal lons Complete the definition of metallic bonding: The electrostatic attraction between positive metal 1010 and a delocalised 'sea' of electrons. For each of the following sentences, state whether it is true or false. True False All non-metals are gases. F All metals are magnetic. T Most metals are shiny when polished. T Metals can be bent and hammered into shape. T Non-metals do not conduct electricity, except for graphite. Metals have high melting points because strong covalent bonds have to be broken to melt them. F Metals are malleable because the electrons can slide over each other. Metals conduct electricity because ions are free to move through the structure. F Metals have high densities because the ions are packed closely together. T

Giant structures with covalent bonding

https://www.bbc.co.uk/bitesize/guides/z9vrjty/revision/1

Look at all 3 pages

Questions

Complete the following table:

Material	Properties	Uses
PIAMOND	POOR conductor of electricity as no mobile <u>CHARGED</u> particles. A very <u>HARD</u> material due to giant structure with many strong <u>COVALENT</u> bonds.	Used in <u>CUTTING</u> tools due to exceptional <u>THARDNESS</u>
FULLERENE	POOR conductor of electricity as no mobile <u>CHORCED</u> particles <u>LOW</u> melting point as weak intermolecular forces. Slippery and <u>SOF</u>	Used to cage molecules in <u>DRUC</u> delivery systems. Used in lubricants because it is <u>SLIPPERY</u>
GRAPHITE	<u>GOOD</u> conductor of electricity because <u>DELOCALISED</u> electrons act as charge carriers. <u>SUPPERY</u> and soft due to weak intermolecular forces between layers	Used as a dry <u>LUBRICAN</u> T because it is slippery. Used to make <u>ELECTRODES</u> for electrolysis because it is a <u>GOOD</u> conductor of electricity.
GRAPHENE	Conducts electricity well due to free <u>ELECTRONS</u> Exceptional strength Very <u>FLEXIBLE</u>	Future uses in electrical DEVICES and nanomaterials.

Reactions of acids with bases, carbonates and metals

https://www.youtube.com/watch?v=wmhOttroIrw

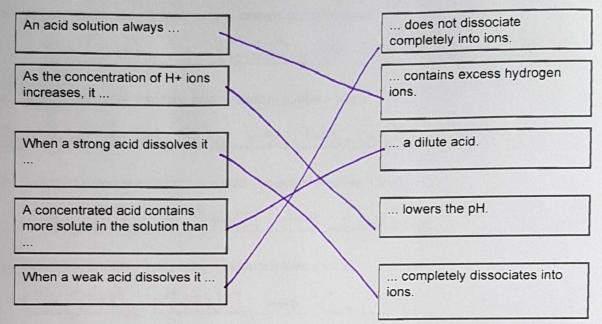
https://www.youtube.com/watch?v=4pIHhXfGZIE

https://www.youtube.com/watch?v=QISsle_jSQ8

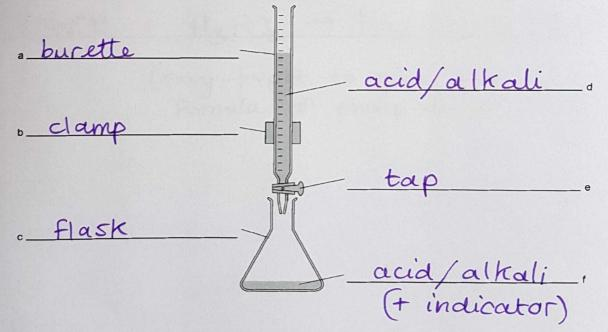
Watch these 3 videos to revise the properties and reactions of acids

Questions

Draw lines to join up the boxes and make correct sentences about solutions.



Label the diagram below with the names of the apparatus used in titration.



Complete the equation below to show what happens during neutralisation.

 $H^{+}(aq) + OH^{-}(aq) \rightarrow \underline{H_{2}O_{(1)}}$

NaCl	CaSO ₄	Na ₂ SO ₄	CaCl ₂	NaNO ₃	Na ₃ PO ₄	Ca(NO ₃) ₂	Ca ₃ (PO ₄) ₂
and the second second		1102004	Ouoiz				

For each of the following word equations, write a balanced symbol equation beneath it.

The formulae for each substance is given in the table above.

a sodium hydroxide + nitric acid → sodium nitrate + water

NaOH + HNO3 -> NaNO3 + H2O

b calcium hydroxide + sulfuric acid \rightarrow calcium sulfate + water

Ca(0H), + H2SO, -> CaSO4 + 2H2O

c sodium hydroxide + sulfuric acid → sodium sulfate + water

2 NaOH + H2SO4 -> Na, SO4 + 2H2O

d calcium hydroxide + hydrochloric acid → calcium chloride + water

Ca(OH)2 + 2HCI -> CaCI2 + 2H20

e calcium hydroxide + nitric acid → calcium nitrate + water

Ca(OH)2 +2HNO2 -> Ca(NO3) + 2H2O

f sodium hydroxide + phosphoric acid \rightarrow sodium phosphate + water

3 North + H3PO4 -> Na3PO4 + 3H2O (sony-forgot to give you Farmula of phaspharic acid)

Relative Formula Mass Calculations

https://www.bbc.co.uk/bitesize/guides/z2ty97h/revision/1

The relative formula mass of a substance is the sum of the relative atomic mass of all the atoms present in the formula of the substance.

Formula	No of atoms of each element	Mass of each element	Relative Formula Mass
CO ₂	1 x carbon 2 x oxygen	1 x 12 = 12 2 x 16 = 32	12 + 32 = 44
NH ₃	$\frac{1}{3}$ x nitrogen $\frac{3}{3}$ x hydrogen	$1 \times 14 = 14$ $3 \times 1 = 3$	14+3= 17
Li ₂ O	$\frac{2}{1}$ x lithium $\frac{1}{1}$ x oxygen	$2 \times 3 = 6$ $1 \times 16 = 16$	6+16=22
C ₂ H ₆	$\frac{2}{6}$ x carbon $\frac{2}{6}$ x hydrogen	$2 \times 12 = 24$ $6 \times 1 = 6$	24+6 = 30
NaNO ₃	<pre>x sodium x nitrogen x oxygen</pre>	$1 \times 28 = 23$ $1 \times 14 = 14$ $3 \times 16 = 48$	23 + 14+48 = 85
K ₂ SO ₄	<pre>2 x potassium 1 x sulfur 4 x oxygen</pre>	2 × 39= 78 1 × 32= 32 4 × 16 = 64	78+32+64 = 174
Ca(NO ₃) ₂	⊥_x calcium 2 x nitrogen 6 x oxygen	$1 \times 40 = 40$ $2 \times 14 = 28$ $6 \times 16 = 96$	40+28+96 = 164
Al ₂ (SO ₄) ₃	2 x aluminium 3 x sulfur 2 x oxygen	2 × 27 = 54 3 × 82 = 96 12 × 16 = 192	54+96+ 192 = 342
(NH ₄) ₂ CO ₃	2 x nitrogen 8 x hydrogen 1 x carbon 3 x oxygen	$2 \times 14 = 28$ $8 \times 1 = 8$ $1 \times 12 = 12$ $3 \times 16 = 48$	28 + 8 + 12 + 48 = 96

Empirical Formula Calculations

https://www.bbc.co.uk/bitesize/guides/z2ty97h/revision/2

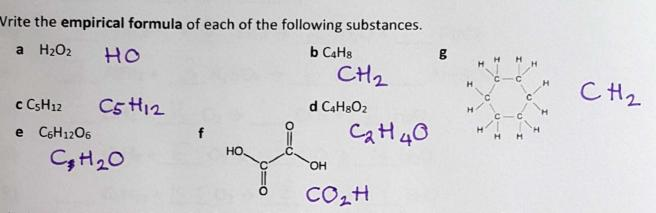
Questions

b)

The empirical Formula of a compound is the simplest whole number ratio of atoms of each element in the compound

molecular formula: C2 HL e.g. ethane н-с-с-н empirical formula: CH2

Write the empirical formula of each of the following substances.



Calculate the empirical formula of each of the following substances with the following compositions.

a) 3.60 g of magnesium and 10.65 g of chlorine

A compound contains 70% iron and 30% oxygen. Calculate the empirical formula of this compound.

E 0 70 30 70 30 70 30 16 m te2 Uz n $-(\times 2$

Balancing Symbol Equations

2

Balance the equations below:

1) ____N_2 + 3 H_2
$$\rightarrow$$
 2 NH₃
2) 2 KClO₃ \rightarrow 2 KCl + 3 O₂
3) 2 NaCl + ___F_2 \rightarrow 2 NaF + ___Cl₂
4) 2 H₂ + ___O₂ \rightarrow 2 H₂O
5) ___Pb(OH)₂ + 2 HCl \rightarrow 2 H₂O + ___PbCl₂
6) 2 AlBr₃ + 3 K₂SO₄ \rightarrow 6 KBr + ___Al₂(SO₄)₃
7) ___CH₄ + 2 O₂ \rightarrow ___CO₂ + 2 H₂O
8) ___C₃H₈ + 5 O₂ \rightarrow 3 CO₂ + 4 H₂O
9) ___C₈H₁₈ + 12.5 O₂ \rightarrow 8 CO₂ + 9 H₂O
10) ___FeCl₃ + 3 NaOH \rightarrow ___Fe(OH)₃ + 3 NaCl
11) 4 P + 5 O₂ \rightarrow 2 P₂O₅
12) 2 Na + 2 H₂O \rightarrow 2 NaOH + ____H₂
0R 2C₈H₁₈ + 25O₂ \rightarrow 16 CO₂ + 18 H₂O